Results and impacts BORDA experiences in Indonesia

Direct Impacts

- Since 1999 30 Sanitation Centres have been build in migrant settlements in Jakarta
- Sanitation facilities cover the needs of more than 7500 people
- 750 m³ of domestic wastewater treated daily
- 50 households use biogas for cooking
- Permanent/part-time employment created for 75 staff and many craftsmen







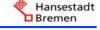
BORDA Partner

Commission of the European Union (CEU)

Federal Ministry for Economic Cooperation and Development of Germany (BMZ)



Free Hanseatic city of Bremen (LafEz)





Bremen Overseas Research and Development Association

Industriestr 20 · D28199 Bremen · Germany

Phone: +49 421 137 18 office@borda.de Fax: +49 421 165 5323 www.borda.de

CSC Community Sanitation Centre

CSC in Migrant Worker Settlements Jakarta, Indonesia





Bremen Overseas Research and Development Association

Overview





The Community Sanitation Centre

CSC provides basic sanitation facilities such as toilets, bathrooms, laundry area and a community "water point" to low-income communities which lack basic sanitation services on household level.

The participatory dissemination approach involves local NGOs as well as communities in planning, implementation and management of *CSC* and provides a realistic basis for setting up community organizations and self-help activities.

CSC are built by trained local craftsmen supported by community volunteers. Only locally available materials are used.

Integration of a simple underground wastewater treatment plant eliminates surface water pollution, and public health hazards are effectively eliminated. In addition, biogas is provided as renewable energy source for cooking needs.

Costs for maintenance of CSS are covered by user fees and voluntary community work.

Operation & Maintenance

Local organized maintenance

- Maintenance and operation carried out by CBO and supported by local NGO staff
- Community work/user-fees cover all operation activities and expenses for maintenance
- On-site staff responsible for cleanliness of facilities

Calculation for investment and operational costs in Jakarta:

Primary Investment: \$ 15.000

Annual turnover (user fees): \$ 2.500

Annual operation costs: \$ 1.500

Salary for cleaning staff: \$ 500
Electricity: \$ 250
Cleaning materials: \$ 100
Social contribution: \$ 150
Maintenance/Repairs: \$ 500

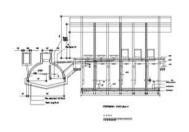
Costs can be reduced significantly through voluntary community work.

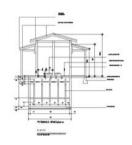
Efficiency of Wastewater Treatment Component:

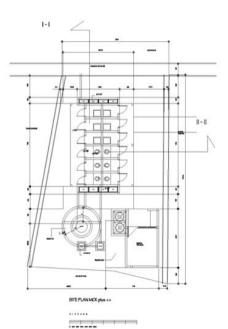
Wastewater Laboratory Analysis											
	Month	PARAMETER									
Location		pH		BOD5			COD		TSS		
			Influent	Effluent	%	Influent	Effluent	%			
			mg/l	mg/l	reduction	mg/l	mg/l	reduction	mg/l		
Alam	09-02-	7.28	310.00	49.52	84.03%	730.00	116.53	84.04%	48		
Jaya	2001										
	07-02-	6.35		45.60	85.29%		107.30	85.30%	28		
	2001										
	20-04-	6.78		32.90	89.39%		77.60	89.37%	36		
	2001										
National Water Discharge Standards (mg/l)											
Class B		50				100		200			
Class C		150				300		400			
Note: BOD = Biological Oxygen Demand (5day) COD = Chemical Oxygen Demand											
TSS = Total Suspended Solids											

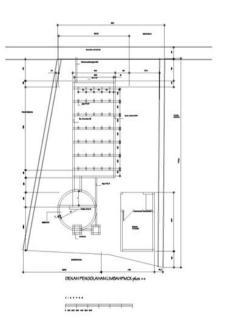
Construction Design

Construction design of the CSC in Tangerang, Indonesia









Demand





Common sanitation problems of lowincome settlements

Absence or lack of basic sanitation infrastructure endangers public health especially of women and children.

Human excrements directly are discharged into environment and unregulated wastewater flows often accumulate within settlements and provide breeding ground for a variety of water borne diseases.

As provision of clean water within lowincome settlements is generally limited, expensive and time consuming, the work load for women is increased and already low household incomes are further decreased.



Demand based solution



Demand responsive approach secures program sustainability



Participatory program implementation within communities includes activities such as:



- Participatory community appraisals
- Analysis of hygiene attitudes / behaviour
- Informed Choice of Sanitation Infrastructure
- Preparing Community Action Plan
- Setting up CSC Committees
- Developing transparent maintenance guidelines
- Cost calculation & contributions
- Socialization Design

Construction of CSC



Biogas digister

- Fully air & water proof brick construction
- Settler for "black water"
- Biogas provision for cooking needs



- Connected to Biogas Digester
- Underground construction below bathrooms
- Anaerobic treatment unit for "grey water"
- BOD reduction up to 90 %





Bathrooms and toilets

- Features long lasting components
- Service efficient , modular design
- High construction quality

Community Sanitation Center

- Innovative sanitation concept integrates basic sanitation facilities with an underground dewats system
- All CSCs are landscaped and located strategically within communities



