

We are a global community!

sustainable sanitation alliance

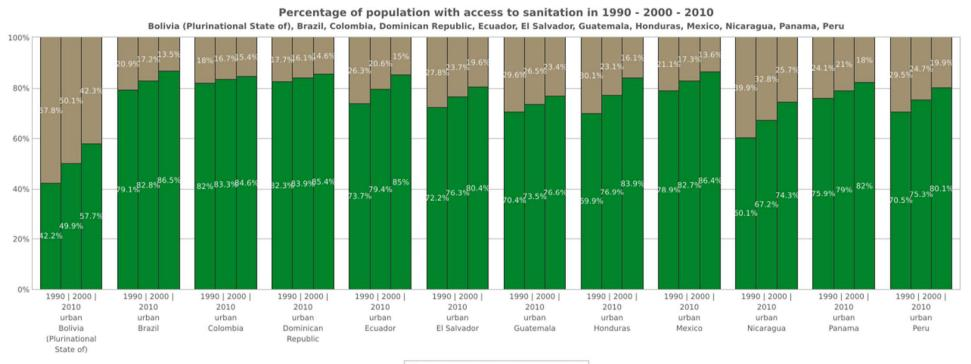
SFDs: visualizing opportunities for multistakeholder dialogue

www.susana.org

Cecilia Rodrigues 16 October 2016 Habitat III, Quito

Urban sanitation in LA





🖬 total improved 🛛 🛍 total unimproved

sustainable sanitation alliance

SDG in LA

Republic



Percentage of population with access to sanitation in 1990 - 2000 - 2010 Bolivia (Plurinational State of), Brazil, Colombia, Dominican Republic, Ecuador, El Salvador, Guatemala, Honduras, Mexico, Nicaragua, Panama, Peru 100% Target 6.2 809 60% 8.9%82.7%86.4 82%83.3%84.69 3%83.9%85.4 pz.8%0.3 83.9 79.4% 2026.3%80.4 75.3% 80.1 0.4%73.5%76.6% 5.9% 79% 40% 74.39 0.5% 9.9% 67.2% 20% **Farget 6.3** 0% 0120001 1000 1 20 1990 | 2000 | 1990 | 2000 1990 | 2000 | 1990 | 2000 | 1990 | 2000 1990 2000 1990 | 2000 | 1990 | 2000 90 2000 1990 | 2000 | 2010 2010 2010 2010 2010 2010 2010 2010 2010 urban Bolivia Brazil Colombia Dominican Ecuador El Salvador Guatemala Honduras Mexico Nicaragua Panama Peru

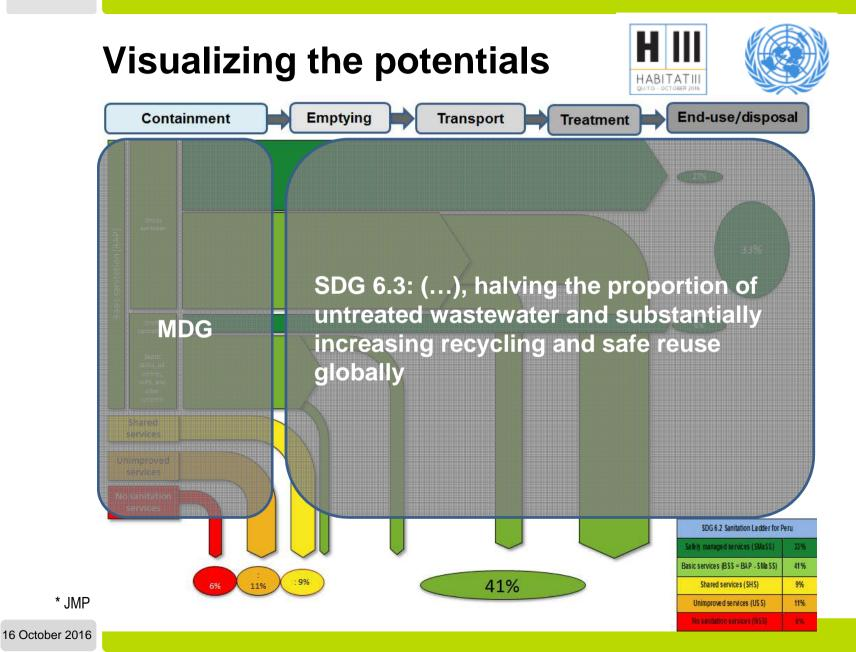
Target 6.2: achieve access to adequate and equitable sanitation and hygiene for all and end open defecation

Target 6.3: (...) improve water quality by reducing pollution, eliminating dumping and minimizing release of hazardous chemicals and materials

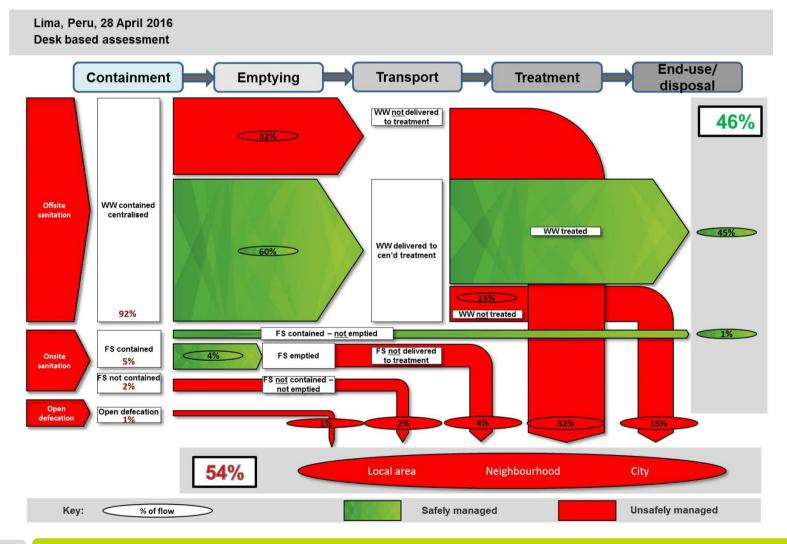
16 October 2016

(Plurinational

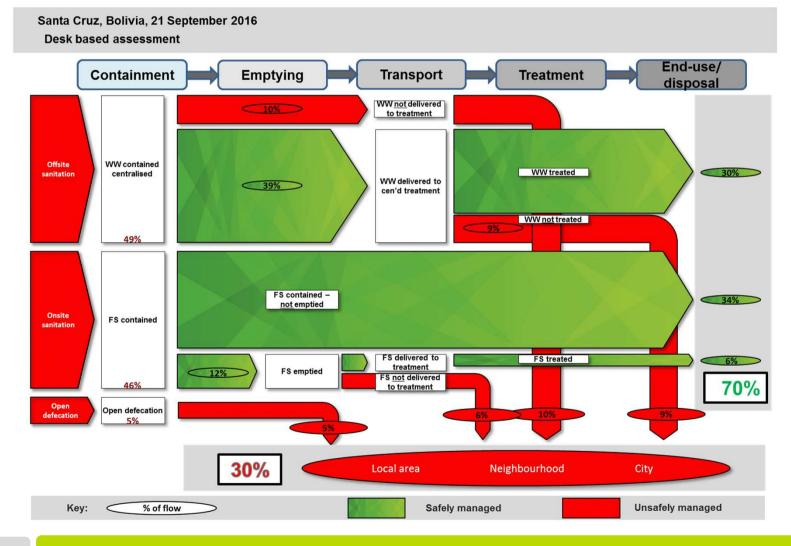
State of)



SFD for Lima, Peru



SFD for Santa Cruz, Bolivia (Draft)



Thank you!

Visit: sfd.susana.org

